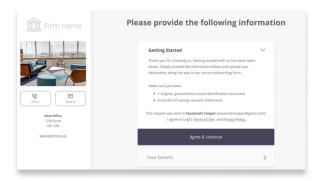
How to complete your online ID verification

To get started, your solicitor will send you a link to submit your identity information through a secure portal. Please click this.

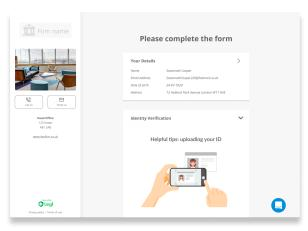
This process is securely powered by Legl. You will be provided with Legl's Privacy Policy and Terms of Use to review ahead of submitting any information via the portal.



The portal can be accessed via your desktop computer or mobile phone. Before starting please ensure you;

- Are using a modern internet browser Chrome, Firefox or Edge work best
- 2. Have a government issued ID document to hand passport, driving license or ID card $\,$

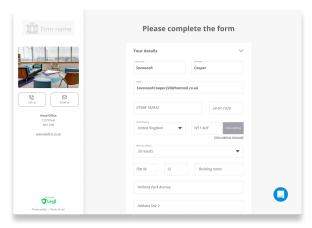
This process takes about 5 minutes to complete. If you have any problems you can contact your solicitor or use the chat icon in the bottom right.



The first step is to fill in a few basic details for proof of identification.

Please provide your current address, date of birth and contact details.

If you are not a UK resident, you can choose your country of residence from the dropdown list.

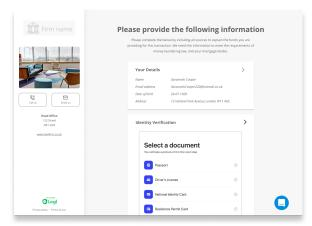


The next step is to provide a quality photograph of your identity document.

This must be a <u>colour photograph</u> of a valid, government issued ID document.

You can either take a photograph using your mobile phone, or upload a photograph you have taken previously.

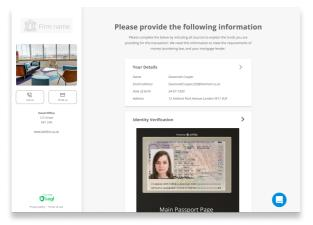
Please do not upload any scanned images of your ID.



You can use any international government issued ID document.

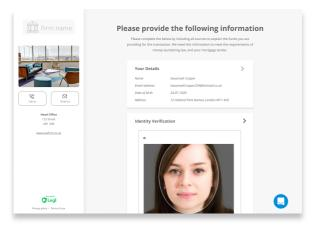
Please follow the instructions carefully:

- 1. The edges of your document should be visible
- 2. The image should be in colour
- 3. The image should not be a scan or photocopy
- 4. The image should $\overline{\text{not}}$ have any blur, glare or reflections



You will be shown the final version of the photograph you will be submitting.

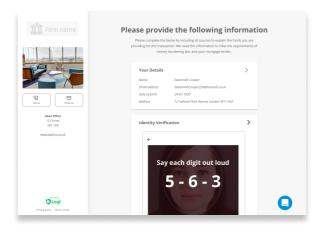
Please check the photograph is in focus and all the information can be read clearly.



The final step is to take a selfie or record a short video of yourself following some basic instructions.

If you do not have access to a camera to complete this step, please notify your solicitor.

Follow the instructions on screen, you will be asked to position your face in the center of the circle.



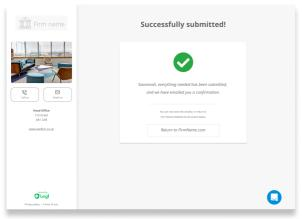
Please follow the steps on the screen.

You may need to record a short video completing certain actions, or to take a selfie.

Please ensure your image is clear, and that your face is not obscured by hats or sunglasses.

Please ensure you are the only person in the selfie or video.

Once completed you will have a chance to review.



Please hit submit and you will be notified that the process has been completed successfully.

Your solicitor will receive a report, and will be in touch to discuss next steps.